# AN EXPLORATORY STUDY ON THE DIMENSIONS OF EMPLOYER BRANDING IN MOROCCO

FARISSI NAOUAL Private University of Marrakech , Morocco naoual.farissi@gmail.com

Abstract—The shortage of skilled labor and the internal dynamism of businesses, whose needs vary increasingly, emphasize the importance of human resources approach (RH) adapted and scalable. Meanwhile, the arrival of a new generation with new aspirations, changed the perception of job applicants and employees regarding expectations and led to changes in how to manage human resources.

Referring to the work of Ambler and Barrow, Lievens and Higghouse (2003), Van Hoye and Anseel (2007), the employer brand image aims to generate positive emotions for the organization and consequently, the brand creates meaning for employees, which in turn affects the external employer brand. The aim of our research is to highlight the organizational pull factors that influence the choice and intention of potential employees, we will present the consequences of the employer brand, focusing on human resource management practices that are caused to increase the attractiveness of organizations in Morocco.

Key words-Employer brand, employee's perception, Attraction, the employer of choice

## I. Introduction

In today's context of scarcity of qualified labor, companies are confronted to a strong competitionvirtual war for talents- to attract and retain skilled candidates. Given the high mobility of this workforce in the labor market whose expectations and behaviors have evolved, organizations must now consider employees as internal customers and candidates as external customers. Generally, companies think of competitive compensation as an element of satisfaction. For Lee and Mitchell (1994), there are results other than job satisfaction, allowing companies to differentiate themselves on the job market namely employer brand. It has recently received a lot of attention as a specific form of managing corporate identities by creating, both within and outside the firm, an image of the organization as a distinct and desirable employer (Ambler and Barrow, 1996; Backhaus and Tikoo, 2004; Balmer and Greyser, 2002). Empirical evidence has been found that various early recruitment practices can be used to externally market the brand (Collins and Stevens, 2002) and that employer branding has beneficial effects in terms of increasing applicant quantity and quality (Collins and Han, 2004) and organizational performance (Fulmer, Gerhart and Scott, 2003).

In the Moroccan context, companies have experimented during the last 20 years the implementation of different management practices by choice or by constraint; these practices aiming at the evolution of managerial thinking towards a performance model depending on management techniques brought by the new graduate elite. Valuable lessons have made it possible to understand how the mobilization of HR practices leads to the improvement of the economic and social performance of companies (Louitri, 1998; Chaouki, 2002; Komat 2006).

For Yaou and Peretti (2011), the introduction of best practices in Morocco through young graduates trained abroad is a practice highly coveted by some companies (PercalDéveloppement). According to these two authors, this practice makes it possible to feed the company with new knowledge and strengthen its brand image with its customers and stakeholders. In particular, the talent management process will begin with the creation of a strong employer brand (Mandhanya and Shah, 2010), defined as the efforts made by a company to communicate internally and externally the message that it is an attractive place, distinctive from its competitors and where it is "good" to work (Lioyd, 2002; Berthon, Ewing and Hah, 2005; Lievens, 2007; Roy, 2008; Chhabra and Misha, 2008; Kapoor, 2010).

In Morocco as elsewhere, the issue of the employer brand is felt on a daily basis and takes a central place in the concerns of the Human Resources managers. In this context, 41 companies took part in the "Best Employers in Morocco in 2018" program operating in different sectors: transport, services, industry, BPO, banks, construction, pharmaceuticals, telecom, IT, logistics or even distribution. Among them, 10 have around 200 employees, 22 have nearly 400 and 9 have more than 1,000. In turn, this label rewards companies that distinguish themselves by the degree of commitment of their employees, but also by the implementation of effective leadership, the creation of a culture of performance and the optimization of their employer brand. Noting that preferred employers tend to outperform the global average on collaboration, accountability, supporting new ideas, continuing education and career development.

Our objective in this study is to analyze the factors that influence the intention and choices of job seekers in Morocco.

## II. Literature Review

The moniker 'employer brand' appears to have first been coined by Ambler and Barrow (1996), who defined it as 'the package of functional, economic and psychological benefits provided by employment, and identified with the employing company' (p. 187). The authors go on to suggest that, just like a traditional brand, an employer brand has both personality and positioning. Employment branding is therefore concerned with building an image in the minds of the potential labour market that the company, above all others, is a 'great place to work' (Ewing et al. 2002). Moreover, it can be used to help organisations compete effectively in the labour market and drive employee loyalty through effective recruitment, engagement and retention practices. All organisations have an employer brand, regardless of whether they have consciously sought to develop one. To be effective, the brand should not only be evident to candidates at the recruitment stage, but should inform the approach to people management in the organisation.

## III. Research Methodology

We choose a quantitative study via a questionnaire distributed to the job seekers. They are questioned in relation to the companies which thus attract them to the factors which influence their intentions to apply and choose an employer brand. To support the processing of these data, we used three statistical software: SPSS software, R Language (2. 9. 2) and Tanagra (1. 4).

The study was carried out with 605(future laureates from the higher education schools in Morocco, as well as young graduates who have recently entered the labor market.

In light of the profiles of our survey, it is useful to discuss the representativeness of our sample. In fact, our sample has a proportion of women (47.3%) and 52.7% of respondents are men. More than half of respondents are between 23 and 25 years old (50.9%). Further, to ensure the spatial representativeness of our population, data collection concerned 12 regions nationwide.

In relation to our study, it seems appropriate to adopt the measurement scale of Roy (2008) composed of seven dimensions incorporating the five dimensions of Berthon et al. (2005) to which are added an ethical dimension, a psychological dimension.

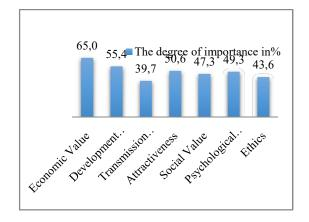
Table 1 The employer brand measurement scale (Berthon et al., 2005 and Roy, 2008)

Dimensions of	The content of the items		
the employer brand			
Economical	- Remuneration / promotions		
	- Employment Security		
	1 5 5		
Development	Opportunities for development and		
	evolution		
	- Opportunities to apply what we		
	have learned and pass it on,		
Transmission	-Customer and human oriented		
	environment		
Attraction	Innovative and stimulating work		
Attraction	environment		
	Friendly and fun working		
Social	environment		
Developie el	-Sense of belonging / System of		
Psychological	values		
	-culture of the organization		
Ed.	Policies and values		
Ethical			

#### IV. Results and Discussion

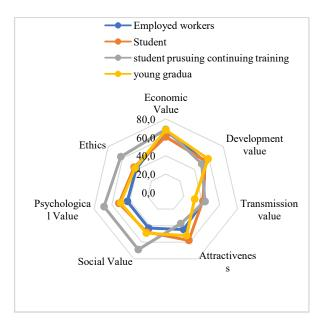
Respondents were asked to indicate that influence their perception of an Employer brand, they ranked a whole range of factors, and prioritize the attributes: Learning new things, Job/position characteristics, Salary increase, Good professional references, Pleasant and pleasant working climate...(Characteristics of the work tasks, Interested in basic salary, Salary increase, Social benefits, Good professional references ...).

Figure 1 The dimensions of the Employer Brand



The majority of respondents (58%) wish to work in large companies, national or international. This choice is explained by the fact that these groups are more structured and have modern tools for human resource management (Characteristic of the job). / post, Interesting base salary, Salary increase, Social benefits, Good professional references ...)

Figure 2 The determinants of the ME in relation to the situation of the candidates



The results indicate that the young graduates (68%) and students (60%) agree on the priority of economic value but for the second dimension, young graduates are attracted by the development value while students are for the attractiveness value. As for 69% of the candidates in continuing training are influenced in their choices by the three dimensions V. Economic, V. social, and ethical. However, candidates who have entered the labor market have priority for the economic value followed by the development dimension.

Table 2 ANOVA results for the dimensions of the employer brand by gender

			, ,,	
	Gender	Average	Significance	
Economic	Women	3,951		
	Men	3,7367	0	
	Total	3,838		
Development	Women	3,9231		
	Men	3,7868	0,053	
	Total	3,8512		
Transmission	Women	4,1678		
	Men	4,0658	0,168	
	Total	4,114		
Attractiveness	Women	3,9161		
	Men	3,8307	0,181	
	Total	3,8711		
	Women	3,9371		
Social	Men	3,7273	0,003	
	Total	3,8264		
	Women	3,9231		
Psychological	Men	3,8025	0,085	
	Total	3,8595		
	Women	3,951		
Ethic	Men	3,7367	0,003	
	Total	3,838		

We note that for the Gender, the ANOVA test is only significant for the practices: Economic Value; Development value; Social and Ethical Value. Thus, the results show that the modalities of the gender variable influence the choice of candidates, especially women who are most affected by these variables. On the other hand, the sex of the respondents does not affect the dimensions that relate to the transmission value, the attraction value, and the Psychological value.

ANOVA results of the dimensions of the employer brand by age					
	Age	Average	significance		
	< 20	3			
E	>25 years	3,6047			
Economic	[20 ;22 ]	3,8164			
	[23 ; 25]	3,9286			
	Total	3,838			
Development	< 20	3	0,052		
	> 25	3,7209	0,032		

Table 3

	[20 ;22]	3,8261	
		5,0201	
	[22, 25]	2.015(	
	[23; 25]	3,9156	-
	Total	3,8512	
	< 20	4,5	_
	> 25	4	_
Transmission	[20 ;22 ]	4,1014	0,46
	[23;25]	4,1494	
	Total	4,114	
	Under 20	4	
	> 25 years	3,8488	]
Valeurd'attrai t	[20 ;22 ]	3,9469	0,362
	[23 ; 25]	3,8247	
	Total 3,8711		
ValeurSociale	< 20	3,5	
	> 25 years	3,7674	]
	[20 ;22 ]	3,8309	0,773
	[23;25]	3,8442	
	Total	3,8264	
	< 20	3,5	
	> 25	3,6977	
ValeurPsychol ogique	[20 ;22 ]	3,8889	0,223
	[23 ; 25]	3,8896	-
	Total	3,8595	
Ethique	< 20	4,0000	
	> 25	3,5349	
	[20 ;22 ]	3,7246	0,44
	[23 ; 25]	3,6948	1
	Total	3,6843	]

We also note that for the Age variable, the ANOVA test is not significant; only for the 23 to 25 year old category. The latter is influenced by the economic dimension (remuneration policy and the job / job relationship, etc.)

On the other hand, it has been found that age cannot influence choice if it is linked to the opportunity for career development, transmission, attractiveness, social and psychological values.

Table 4
ANOVA results of dimensions of employer brand influenced by
Degree level

	Degree		
	Level	Average	Significance
Economic	Associate	3,5556	0,080

	1		
	degree		
	Bachelor's	3,7955	
	degree	2.9725	
	Master's	3,8725	
	degree Doctoral	3,8529	
	degree	3,6529	
	Total	3,8380	
			0.012
Development	Associate	3,8333	0,013
Development	degree		
	Bachelor's	3,7955	
	degree		
	Master's	3,942	
	degree		
	Doctoral	3,6618	
	degree		
	Total	3,8512	
	Associate	4,2222	0,782
	degree		
	Bachelor's	4,0455	
	degree		
Transmission	Master's	4,1246	
	degree Doctoral	4,1029	
	degree	4,1029	
	Total	4,114	
Attractiveness	Associate	3,7778	0,191
Attractiveness	degree	3,7778	0,191
	uegree		
	Bachelor's	3,7727	
	degree	,	
	Master's	3,9304	
	degree		
	Doctoral	3,8088	
	degree		
	Total	3,8711	
	Associate	3,6111	,014
Social	degree		
	D 1 1 1	2.0.400	
	Bachelor's	3,8409	
	degree Master's	3,9101	
	degree	3,9101	
	Doctoral	3,6618	
	degree	2,0010	
	Total	3,8264	
	Associate	3,6667	0,388
Psychological	degree	5,0007	0,000
<b></b>			
	Bachelor's	3,7955	
	degree		
	Master's	3,8986	
	degree		
	Doctoral	3,8529	
	degree		

Total	3,8595	
Associate	3,5556	0,08
degree		
Bachelor's	3,7955	
degree		
Master's	3,8725	
degree		
Doctoral	3,8529	
degree		
Total	3,838	
	Associate degree Bachelor's degree Master's degree Doctoral degree	Associate degree3,5556 degreeBachelor's degree3,7955 degreeMaster's degree3,8725 degreeDoctoral degree3,8529 degree

It turned out from the table below that the more the respondent's level of study is high, the more he attaches more importance to the Economic Values proposed by the company, development values, values. social and ethical. However, it was found that the level of study of the respondents did not act on the other determinants of HRM such as transmission value, psychological value, and attractiveness.

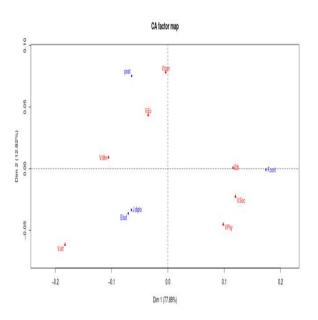
Table5 Correspondence between the dimensions of the employer brand and the situation of candidates

Sit Dim	Eco V	Dev. V	Tran V	Attr. V	Scia V	Ps V	Et V
Emplo. worker	67	54,5	42	44,6	42,9	42,9	41, 1
Stud	60,6	55	41,3	57,8	47,7	52, 3	44
Stud. empl	68,8	50	43,8	37,5	68,8	68, 8	62, 5
Young gradua	67,9	58,8	32,1	51,9	48,9	50, 4	42, 7

To obtain a deeper insight, this step consists in looking for the meaning of the chosen axes. Examination of these results revealed that in our sample, the former is represented by candidates who are in "Continuing training". Thus the second axis opposes the situation of the candidates who are in post (top) and the situation "the student" to "Young graduate" (bottom).

#### Figure 3

AFC results of the dimensions of the employer brand in relation to the situation of candidates (R software (2.9.2))



The Cos2 line table indicates that the points selected (Employed workers; Student; student prusuing continuing training; young graduate) are generally well represented. Regarding column contributions (), we will retain the dimensions: "Social Value" and "Development Value" for the first axis. As for the second axis, we will retain "Attractive value", "Transmission value" and "Psychological value".

For a more intuitive analysis, we return to the environmental theory of ERHART and ZIEGERT (2005), people, with the known elements of reality comprising certain uncertainties, will develop their own perception of the environment and thus be attracted. Regarding the dimensions of the employer brand, this axis opposes the two dimensions "Social Value" to that of "Ethic". They explain that continuing training candidates are attracted to companies that offer HR practices such as: the competence of company employees; taking into account the wellbeing of employees; a good geographical location of the company and the work climate. Of course, changing employers is no longer just motivated by material considerations. Thus, when companies increase their requirements in terms of the quality of profiles, increasingly better-trained executives claim ethics and the principle of equity and equality in employment, has become an axis that sets a company apart in the labor market. In addition, social responsibility has become an issue of growing concern, both for the individual and for companies. Indeed, the public is more interested in the role of companies in society, and seek to integrate structures that have high ethical standards and respect for the external environment of the company.

The second axis opposes the situation of the candidates who are in post (above) and the situation of "the student" to the "Young graduates" (below). First

of all, the comparison between the Employed workers and "young graduates" or "students", show that the two groups differ substantially.

In our sample, the respondents who already have a post, these are the people who have just entered the labor market, so they have less than three years of experience, are attracted to organizations that offer HR practices based on two dimensions " V. transmission 'and "V. economic". This implies declining the remuneration policy through several principles: A competitive base salary; Excellent possibilities for salary increases; Long-term job security, possibility of promotions and an attractive package of benefits. Added to this is the pass-on value "Opportunities to apply what you've learned and pass it on", which companies must comply with or lose these candidates.

As for the category of candidates which are located at the bottom of the axis, we see the grouping of the two categories of candidates: "students" and "Young graduates". They are a priori more rewarding to "get a job" in a company which is based in its communication on "the values of attraction", "values of development" and "the psychological values". We rely on the theory of expectations, certain organizational characteristics can be carriers of values (values of attractiveness and psychological value etc.) likely to fulfill the desires of potential candidates. From this perspective, they will be attracted to the work environment that best matches their desires, needs and goals (Ehrhart and Ziegert, 2007). Thus, job seekers would have positive or negative attitudes towards an organization, just as consumers have towards brands (dimension of attractiveness). So it appears important for companies to promote their image, their reputation and their social performance in order to increase the attraction of candidates and gain a competitive advantage.

Ultimately, the "Development value" dimension, young graduates and students generally prefer a company that cares about training them and increasing their skills. In this perspective, companies offering an interesting career path carry desirable characteristics. by applicants and thus enjoy a competitive advantage over attraction.

## V. Conclusion

This paper aims to assess the perception of the Moroccan labor market of these young graduates of higher education, their needs, their expectations, as well as the conditions for their professional integration.

For both employers and employees, reconciling private and professional life is at the top of their aspirations and expectations. Young people favor an environment favorable to their professional development and /or their skills will be recognized.

The quantitative study carried out among candidates has shown that job seekers are influenced

by employee opinions much more than by HR communication. It seems essential that companies become aware of this reality in a context where interpersonal exchanges are numerous in order to develop a lasting relationship with candidates since there is a "contagion" effect from employees on candidates.

This why companies have every interest in communicating on the actions they carry out and on their values (the commitment, the support it brings to cultural and sporting activities, sponsorship, environmental protection and sustainable development, corporate social responsibility ...) and to inform the public about its results and its staff management (working conditions, remuneration, consideration of well-being ...).

This type of communication helps to present an attractive image to potential candidates, and instills a sense of pride in the staff members who work there.

## VI. References

- A.Charbonnier-Voirin, A. Vignolles, (2015). Marqueemployeur interne et externe : un état de l'art et un agenda de recherche. Revue Française de Gestion, 41, 246, 63-82.
- A. Komat (2007), « Analyse des pratiques de Gestion des Ressources Humaines dans les entreprises industrielles Marocaines : Etat des lieux face aux exigences de compétitivité et de performance imposées par le processus d'ouverture », Thèse de doctorat d'Etat, Université Hassan II, Casablanca, 524p
- A.Louitri (2014). « Contexte et contextualisation dans les recherches en Management au Maroc ». Revue Marocaine Des Sciences de Management, 85–100.
- A.E. Schulte (2010), "The Role of Learning and Development in Employer Brand Practices", a dissertation in Work Based Learning Leadership, UMT Dissertation Publishing.
- 5. B. Schneider, (1987), «The people make the place, Personnel Psychology », 40(3), 437-453.
- C. Burmann, et S. Zeplin, (2005), « Building brand commitment: A behavioral approach to internal brand management », Brand Management, 12, 4, 279-300.
- C. J.Collins, et C.K. Stevens, (2002), «The relationship between early recruitment-related activities and the application decisions of new labor-market entrants: A brand equity approach to recruitment", Journal of Applied Psychology, 87(6), 1121-1133.
- C. Homburg, J. Wieseke, et W.D. Hoyer, (2009), Social identity and the service-profit chain », Journal of Marketing, 73(2), 38–54.
- D.M. Cable, et M.E. Graham. (2000). « The determinants of job seekers' reputation perception », Journal of Organizational Behavior, vol.21, no 8, p.929-948

- D. M. Cable, et D. B. Turban, (2001), « Establishing the dimensions, sources, and value of job seekers'employer knowledge during recruitment », Research in Personnel and Human Resources Management, 20, 115-164.
- E. Adamson (2004), "The Marketing-Human Resources interface: Why a marketer mightlike to treat the Director of Human Resources with more respect", International Journal of Medical Marketing Vol. 4, 1 82–84, Henry Stewart Publications.
- 12. F.Lievens, (2007), «Employer branding in the Belgian Army: The importance of instrumental and symbolic beliefs for potential applicants, actual applicants, and military employees», Human Resource Management, 46(1), 51-69.
- 13. H. Tajfel, (1981), «Human groups and social categories », Cambridge University Press.
- J. Allouche, J. Igalens, P.louart, (1995), « Méthodologie de la recherche en GRH », Vuibert.
- J. Liouville et M. Bayad (1998), «Human Resource Management and Performances, Proposition and Test of Causal Model», Zeitschritfür Personal forschung3,pp.337-52( Revue allemande)
- K. Backhaus, et S. Tikoo, (2004), Conceptualizing and researching employer branding, Career Development International, 9(5), 501-517.
- 17. K.H. ERHART et C.ZIEGERT, (2005). « Why are Individuals Attracted to Organizations? » Journal of Management (2005).
- 18. L. Benraïss-Noailles (2014), «Employeurs démarquez-vous ! La marque employeur, un gisement de valeur inexploité », Revue Management international / InternationalManagement / Gestion International, Volume 18, numéro 3, printemps.
- L. R. Beach, (1990). «Image theory: Decision making in personal and organizational contexts". Chichester, UK: John Wiley.
- M. Reinert (1990), « Une méthode de classification des énoncés d'un corpus présentée à l'aide d'une application », Les cahiers de l'analyse des données, XV, 1, p. 21-36.
- 21. N. L. Chhabra, et A. Mishra, (2008), «Talent management and employer branding: Retention battle strategies », ICFAI Journal of Management Research, 7(11), 50-61.
- 22. P. Berthon, M. Ewing, et L. L. Hah, (2005), « Captivating company: dimensions of attractiveness in employer branding », International Journal of Advertising, 24, 2, 151-172.
- 23. R. Maxwell et S. Knox (2009), "Motivating employees to "live the brand: a comparative case study of employer brand attractiveness within the firm", Journal of marketing management, 2009, Vol. 25, No. 9-10, pp. 893-907
- 24. S. Barrow et R. Mosley (2005), "The Employer Brand: Bringing the Best of Brand Management to People at Work", John Wiley & Sons Ltd
- S. Knox, et C. Freeman, (2006), «Measuring and managing employer brand image in the service industry », Journal of Marketing Management, 22(7/8), 695-716.

- T. Ambler, S. Barrow, (1996). «The employer brand", The Journal of Brand Management, 4, 185-206.
- 27. V. Kapoor, (2010), «Employer branding: A study of its relevance in india», Journal of Brand Management, 7(1/2), 51-75.
- Y. Mandhanya, et M. Shah, (2010), «Employer branding - A tool for talent management », Global management Review, 4(2), 43-48.